#### **Human CD48/SLAMF2 Protein**

Cat. No. SLA-HM2MF



Description	
Source	Recombinant Human CD48/SLAMF2 Protein is expressed from HEK293 with hFc tag at the C-Terminus.
	It contains Gln27-Ser220.
Accession	P09326-1
Molecular Weight	The protein has a predicted MW of 48.9 kDa. Due to glycosylation, the protein migrates to 62-72 kDa based on Bis-Tris PAGE result.
Endotoxin	Less than 1EU per μg by the LAL method.
Purity	> 95% as determined by Bis-Tris PAGE
	> 95% as determined by HPLC
	101

#### Formulation and Storage


Formulation	Lyophilized from 0.22µm filtered solution in PBS (pH 7.4). Normally 8% trehalose is added as protectant before lyophilization.
Reconstitution	Centrifuge the tube before opening. Reconstituting to a concentration more than 100 $\mu$ g/ml is recommended. Dissolve the lyophilized protein in distilled water.
Storage	-20 to -80°C for 12 months as supplied from date of receipt80°C for 3 months after reconstitution.Recommend to aliquot the protein into smaller quantities for optimal storage. Please minimize freeze-thaw cycles.

### Background

CD48, also known as BLAST-1, BCM-1, and SLAMF2, is a 65 kDa GPI-linked protein in the CD2 family of immunoglobulin superfamily molecules.CD2 and 2B4 (CD244) are known ligands for CD48. CD48 protein is expressed on most lineage-committed hematopoietic cells but not on hematopoietic stem cells or multipotent hematopoietic progenitors.

## **Assay Data**

#### **Bis-Tris PAGE**

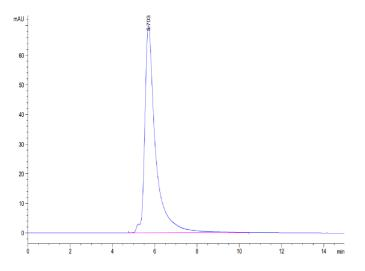


Human CD48 on Bis-Tris PAGE under reduced condition. The purity is greater than 95%.

SEC-HPLC

# KAGTUS

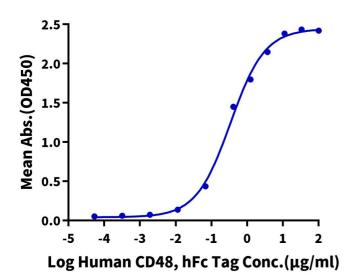
#### **Assay Data**



The purity of Human CD48 is greater than 95% as determined by SEC-HPLC.

#### **ELISA Data**

## Human CD48, hFc Tag ELISA 0.1µg Human 2B4, His Tag Per Well



Immobilized Human 2B4, His Tag at  $1\mu g/ml$  (100 $\mu l/well$ ) on the plate. Dose response curve for Human CD48, hFc Tag with the EC50 of 0.34 $\mu g/ml$  determined by ELISA.